

VM25

MODULAR MULTI-FUNCTION SYSTEM FOR GRINDING MACHINE PROCESSES



The VM25 is a modular fully programmable system designed for high performances applications in grinding machines. It is able to provide solutions for:

- Automatic balancing of the grinding spindle on 1 and 2 plane
- Touch detection to control the contact grinding wheel-work piece and grinding wheel-dresser, by using acoustic emission and/or power sensors
- In-process and post-process gauging (absolute or comparative)

Features

- Modular setup fits to the machine architecture on which it is installed
- It is available in several configurations: table or remote control unit
- User's graphic interface based on ISO symbols
- Total integration with the machine controller (commands and remote programming)
- TCP/IP connectivity for service operations and remote diagnostic
- It is provided with the software application "VM25 Service" for backup, restore and software upgrade operations
- Each installed function is fully independent. In case that a function is temporarily not available, it can be disabled and the remaining system can continue to operate
- A functional upgrade can be made at any time

Benefits

- Ergonomic and easy to setup
- Decisive in optimizing the production process and the quality of the machine
- Extends lifetime of the machine components (spindle, grinding wheel and dressing tool), reducing the environmental impact
- Does not require surveillance
- Can be integrated in any type of grinding machine, both new and retrofitting



System features

Each system is able to manage in one application:

- Up to 4 balancing functions for 1 and 2 plane
- Up to 4 touch detection functions
- Up to 4 in-post process gauging functions (absolute or comparative)
- Profibus DP or profinet interfaces

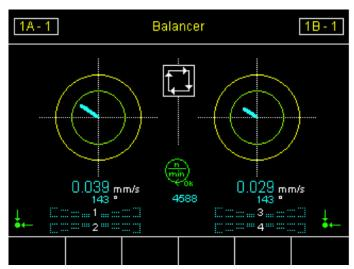
The VM25 control unit is provided with a panel with color display as well as a VM25 HMI software application for PC ®Windows. Both of them can be used by the operator to configure the application through menu and to manually control the entire device.

The PC ®Windows VM25 HMI software package includes graphic libraries allowing the integration of the user panel into the HMI application of the machine OEM.

Moreover, the VM25 HMI is homologated and certified by ®Siemens PCU50 Sinumerik Advanced and Operate with ®Windows XP and 7. The interface with the machine controller can be realized both by traditional digital I/O and by fieldbus "profibus DP" and "profinet".



Automatic Balancing function



Automatic balancing on 2 plane

Features

- Automatic balancing on 1 and 2 plane for high speed spindle, with high performances
- Pre-balancing on 1 and 2 plane with guided procedure (optional)
- Automatic cycle for neutral positioning of the balancing head (weights at 180°)
- Fully programmable and controllable by PLC

Benefits

- Essential to optimize the surface finish quality
- Excellent results are obtained in the most critical grinding processes such as gear or by super-abrasive
- Constantly controls the spindle vibrations with status and warning signalling
- Extends lifetime of the spindle, grinding wheel and dressing tool, reducing the environmental impact
- It can be integrated in any high speed process

Compatible balancing heads

SDx balancing heads are the first devices in the world which have been specifically designed by Balance Systems with moment-free architecture. This solution gives the benefit of no dynamic-influence on the grinding spindle which improves the surface finishing. All the balancing heads can be controlled both via cable and contact less (NoLink). An acoustic emission sensor (AE) can be embedded in order to implement the touch detection control (optional).

 Complete SDE and SHE range of HIGH PERFORMANCE heads for external mounting with flange. It is suitable for retrofitting application.



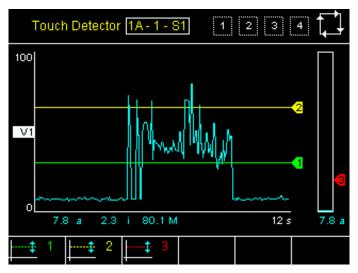
Fitting diameter [mm]	Max compensation capacity [gcm]		
95	1700		
114	6500		
130	12000		

- Complete range of heads of the ABSOLUTE BALANCER® series for built-in spindle assembly for balancing on 1 and 2 plane.
- Complete range of HIGH PERFORMANCE heads for built-in spindle assembly by flange or by self-lock system.

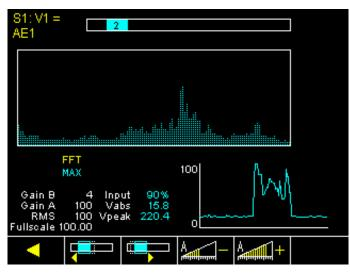
Diameter of the spindle bore [mm]	Max compensation capacity [gcm]	
28	80	
30	170	
32	250	SDI for flange assembly
38	580	
42	1200	
50	2000	
55	4400	
60	5000	
63, 70, 81	8700	SDI for self-lock system as

Customized solutions with different dimensions and capacities are available upon request.

Touch Detector function



Typical process signals touching conditions



Frequency analysis during the system setup

Features

- Up to 4 channels for acoustic emission (AE) sensor
- 1 channel for a network up to 8 power transducers
- Up to 4 simultaneous processes
- Up to 16 part program to control the touching conditions (e.g. grinding wheel-work piece and grinding wheeldresser)
- Selective digital filtering based on the frequency analysis

Benefits

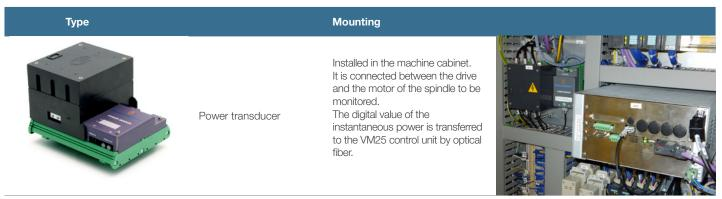
- Essential to reduce cycle times
- Gives a perfect control of the shape of the tools (e.g. the grinding wheel profile)
- Improves safety and reduces maintenance costs
- Extends lifetime of the tools (i.e. grinding wheel, dressing unit)
- Can be implemented in any type of grinding machine, both new and retrofitting
- Does not require surveillance

Compatible acoustic emission sensors (AE)

Туре		Mounting
	AE Ultrasonic	Static (machine table, work head body, tailstock body, dresser body, spindle body, etc.)
	AE Single Point	Static (machine table, work head body, tailstock body, dresser body, spindle body, etc.)
	AE nose (contact less)	Spindle nose (OD and ID grinding spindle, dressing spindle, etc.)
	AE Built-in (contact less)	Built-in spindle (OD and ID grinding spindle, dressing spindle, etc.)
	AE Ring (contact less)	Outside coaxial device to rotor (OD and ID grinding spindle, dressing spindle, work head, tailstock, etc.)
	AE Embedded (contact less)	Embedded into the body of the balancing head (grinding spindle external or internal side)
	AE Fluid	Static and crossed by coolant (grinding area, dressing area, etc.)

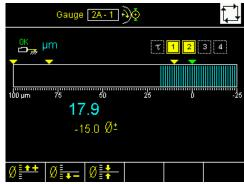
Customized solutions with different dimensions and shapes are available upon request.

Power transducer

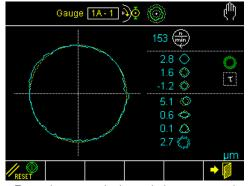




In-Process Gauge function



In-Process Gauging



Roundness analysis and shape control

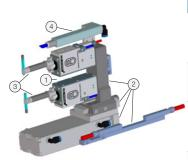
Features

- 4 channels for gauge heads "plug & play" (e.g.: 2 diameters simultaneously)
- 2 simultaneous processes with comparative or absolute measuring
- Wide measuring range in comparative mode (master) for multi-diameter application. Up to 25.4 mm with a resolution of 0.1 µm without retooling
- Absolute measure (w/o master) of diameters from 4 to 1000 mm
- 32 part-programs (external diameter, internal diameter, thickness, taper, active and passive positioning, etc.)
- Measurement of smooth and interrupted surfaces by hardware or software synchronization
- In-process roundness and shape analysis
- Up to 6 commands to control the feed rate (roughing, finishing, superfinishing, dwell, end of cycle, under-size warning)
- Anti-crash solutions
- Process diagnostic

Benefits

- Makes production stable and consistent with tight tolerances
- Compensates for the grinding wheel wear
- Can be implemented in any type of grinding machine, both new and retrofitting
- Easy to use
- Does not require surveillance
- It reduces down times in case of accidental damages to the equipment

Range of gauge heads and accessories



_					
	ID	Туре	Description		
	1	Top Gauge 200	Testine di misura modulari TG200: TLN – universal small range, w/o retraction TLF – universal small range, with retraction TLR – universal wide range, with adjustable retraction		
	2	Brackets and slides	 Complete set of fixed and re-toolable brackets Pneumatic and hydraulic slides with stroke of 50mm, 75mm, 100mm, 144mm, 188mm 		
•	3	Fingers and contacts	 Complete set of fingers with different shape and length, fixed or re-toolable, with anti-crash option (exclusive Balance Systems's design) Threaded contact in chemical diamond or carbide Roll bar contact in carbide 		
	4	Thermal stabilization	Kit of systems for thermal stabilization based on "showers" of coolant liquid		

Range of TGA absolute gauges



Top Gauge Absolute	TGA90	TGA200	TGA300	TGA400	TGA700
Range [mm]	90	200	300	400	700
Measurable Ømin [mm]	4	10	10	50	200
Measurable Ømax [mm]	120	250	450	550	1000

All solutions are professionally designed and customized according to the range of measurement, the center height, the type of surface to be measured.



Specifications may be subject to change without notice. © 2015 | 09 | Balance Systems s.r.l.



